RUTGH L-Series Combi Boilers



Ruud[®] L-Series Super High-Efficiency Condensing Combi Boilers

Flexible Installation

- Moveable combustion air intake (left/right) and ability to flex vent in existing B-vent
- Extra long pipe fittings with notched sides for easy gripping with wrench
- Only 5 moving parts Fan, Bypass Valve, Pump, Gas Valve, and Damper
- Universal shared platform parts Easily diagnose and service with common parts for all L-Series units

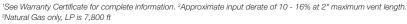
Key Features


 Innovative Labyrinth Heat Exchanger with 2 independent copper waterways for maximum heat transfer and minimal heat loss

- Built-in ECM variable speed, high efficiency boiler pump
- Built-in Illuminated Touchscreen Control Panel
- Outdoor reset technology increases efficiency by lowering water temperature automatically
- Wireless cascading using RF balances workload of each unit for longer life
- Only Combi Boilers that can be cascaded for both space heating and domestic bot water
- ENERGY STAR® certified with up to 96% AFUE and ASME-rated (excludes 160K combi model).

Specifications

		RUCBH-L125i	RUCBH-L160i	RUCBH-L199i	
Input Rate	MAX	99,000 BTU/h	125,000 BTU/h	125,000 BTU/h	
(Heating Mode)	MIN	16,500 BTU/h	23,000 BTU/h	28,500 BTU/h	
Output Rate (Heating mode)	MAX	89,000 BTU/h	111,000 BTU/h	111,000 BTU/h	
	MIN	15,800 BTU/h	22,000 BTU/h	27,100 BTU/h	
Input Rate	MAX	125,000 BTU/h	160,000 BTU/h	199,000 BTU/h	
(Domestic Hot Water)	MIN	16,500 BTU/h	23,000 BTU/h	28,500 BTU/h	
AFUE		95%	94%	95%	
Gas Pressure	MAX	14" WC			
(Nat Gas or LP gas)	MIN	4" WC			
Power Supply		120V/60Hz			
Weight lbs. (empty)		85	84		
Pressure vessel water conten	t – USG	0.5	0.	19	
Boiler Flow Rate - GPM	MAX	10	11	12	
Doller Flow Rate - GPM	MIN	2			
Water Pressure	MAX	DHW 150 psi / Heating 43.5psi			
water Fressure	MIN	DH\	DHW 40psi / Heating 8psi		
Maximum Altitude		10,100 ft	10,100 ft	10,100 ft ³	
Ambient temperature - Low (°F)	32°			
Ambient temperature – High (°F)		122°			
Max relative humidity (non-condensing)		90%			
Temp Range	Heating Mode	51°F-194°F			
Tomp Hango	Domestic Hot Water	105°F-149°F			
Minimum Activation Flow Rate (DHW)		0.5 GPM			
Gallons per Minute - GPM	MAX	4	7	7	
(Domestic Hot Water)	67°F Rise	3.2	4.1	5	
Gas Connection		3/4" Male NPT			
Domestic Hot Water Connection		3/4" Male NPT			
Heating Connection		1" Male NPT			
Max equivalent vent length 2" (each side) ²		65'			
Max equivalent vent length 3" each side)		120'			
Ultra Low NOx		Meets 14ng/J NOx requirements - SCAQMD Rule 1146.2 compliant			
Warranty ¹	10-Year Heat Exchanger, 5-Year Parts, 1-Year Labor				





RUCBH-L125i, RUCBH-L160i & RUCBH-L199i

Indoor Direct Vent 125,000-199,000 BTU/h Natural Gas/LP Convertible

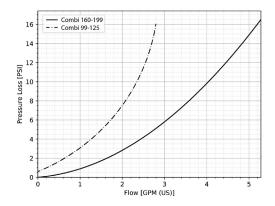








Water heater pressure drop – L-Series RUCBH-L125i, RUCBH-L160i & RUCBH-L199i

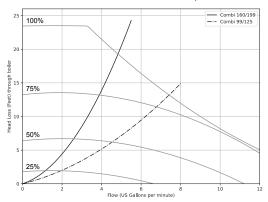


RUTGH L-Series Combi Boilers



SIDE

View the boiler head loss - L-Series RUCBH-L125i, RUCBH-L160i & RUCBH-L199i



Specifications

VENTING	MAXIMUM EQUIVALENT LENGTH	
Schedule 40 PVC, CPVC or Polypropylene	(each side)	
2"	65' ²	
3"	120'	
2" or 3" 90° Long Sweep Vent Elbow	Allow 5 equivalent feet	
2" or 3" 90° Short Sweep Vent Elbow	Allow 8 equivalent feet	
2" or 3" 45° Vent Elbow	Allow 3 equivalent feet	
Polypropylene		
PPs 87-90° Elbow	Allow 8 equivalent feet	
Flex PPS		
3" PPs Flex	35' Actual (Equivalent = Actual x 1.4)	

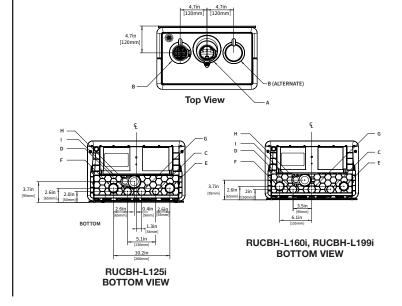
² Approximate input derate of 10 - 16% at 2" maximum vent length.

SURFACE	MIN. DISTANCE FROM COMBUSTIBLE SURFACES	RECOMMENDED DISTANCE FOR INSTALLATION AND SERVICE	
Front	2"	24"	
Rear	0"	0"	
Left Side	1.5"	6"	
Right Side	4"	6"	
Тор	2"	24"	
Bottom	8"	24"	

	PIPING CONNECTIONS	DIMENSION		
Α	Exhaust Outlet	2" Schedule 40 PVC		
В	Combustion Air Inlet	2" Schedule 40 PVC		
С	Cold Domestic Water Connection	3/4" Male NPT		
D	Hot Domestic Water Connection	3/4" Male NPT		
E	Heating Water Inlet	1" Male NPT		
F	Heating Water Outlet	1" Male NPT		
G	Gas Inlet	3/4" Male NPT		
Н	Condensate Outlet	3/4" Hose		
I	Control Wiring	7/16" Rubber Plug		

17.7in (450mm) (278mm) (278mm) (3.1in (826mm) (826mm) (826mm)

FRONT



Parts & Accessories

Floor Stand	Service Parts Kit	EZ Pipe Manifold	2" PVC Sidewall Vent Kit	3" PVC Sidewall Vent Kit
P-267C	P-911R	251-063, 251-064	P-741	P-742

In keeping with its policy of continuous progress and product improvement, Ruud reserves the right to make changes without notice.