RUTGH Series Tankless Water Heaters



Ruud® RUTGH Series Super High Efficiency Condensing Tankless Gas Water Heaters

Easy Installation

- PVC Vent runs up to 60' (2"), 150' (3")
- Enhanced design is up to 20% smaller and lighter making one-person installs even easier

Ready for Retrofits

- Industry Best! 1/2" side to side clearance allows you to safely work in spaces the competition can't
- 1/2" Gas line compatibility (subject to local code)

Key Features

- Ruud® Exclusive! Hot-start Programming™ ensures the unit is in a ready state between back-to-back usage, minimizing any cold water bursts
- Built-in EcoNet® Wi-Fi technology for direct control from your device (on select models)
- LeakGuard® All-inclusive leak detection and prevention system that detects any leak that comes from the unit (on indoor Wi-Fi models)



RUTGH Series Models

Indoor Models
(Outdoor Conversion Kit
Available: **RTGH-X**)
11,000-199,900 BTU/h
Natural Gas and
Liquid Propane Models*

*Swap P for N in model number for Liquid Propane model

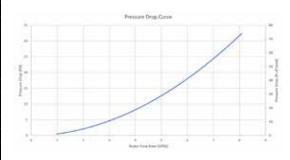








Clearances					
Top / Bottom	12"				
Front	1/2"5				
Sides	1/2"				
Back / From Vent Pipe	0"				



¹Based on simultaneous showers using 2.5 GPM flow rate pre-mixed with cold water line. Flow rates vary depending on temperature of incoming cold water and water heater set temperature. Refer to flow rate curves for accurate sizing. ²For indoor application, this is the temperature of outdoor intake air. ³Manifolds with standard RJ11 communication cables. ⁴If anti freeze is on and combustion is on, total W will be 217W (85-132). ⁵Recommended 24* clearance for service.

Specifications

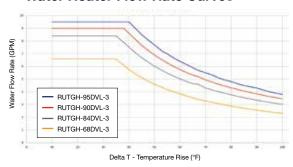
Ruud Model Number		RUTGH- 68DVLN-3	RUTGH- 84DVLN-3	RUTGH- 90DVLN-3	RUTGH-95DVLN-3			
	Built-in LeakGuard™ Model Number							
Gas Input	MAX	120,000 BTU/h	157,000 BTU/h	180,000 BTU/h	199,900 BTU/h			
Rate	MIN	11,000 BTU/h	11,000 BTU/h	11,000 BTU/h	11,000 BTU/h			
Uniform Energy	Factor (UEF)	0.90						
Gallons	MAX (35°F)	6.6	8.4	9.0	9.5			
Per Minute	45°F Rise	5.1	6.7	7.7	8.5			
(GPM)	67°F Rise	3.4	4.6	5.2	5.7			
Number of B	athrooms¹	2.5	3	3 - 4	4			
Temp. F	Range		100°F	- 140°F				
Temp. Setting t	from Factory		1	20°F				
High Temp. Availa	Upgrade			No				
Freeze Pro			-30°F Air Intal	ke²4°F Ambient				
Installation		Indoor (C	Outdoor Conversio		elv: RTGH-X)			
Heat Exchange		,	mary: Copper - Se		· · · · · · · · · · · · · · · · · · ·			
Minimum Acti				I GPM				
Minimum Cont	tinuous Flow	0.4 GPM						
Maximum	Altitude	7,800 ft.						
Ultra Lov	w NOx	Meets 14 ng/J NOx requirements - SCAQMD Rule 1146.2 compliant						
Warra	inty	15 year Heat Exchanger 5-Year Parts 1-Year Labor						
Heig	ıht	-	2	23.7"				
Wid	th	17.7"						
Dep	th		!	9.8"				
Weight	(Lbs.)		· ·	52.9				
Venting Dian	n. Allowed		2	"/3"				
Max. Single (straight			60 ft (2")	/ 150 ft (3")				
Venting M			Sched. 40 PVC, 0	CPVC, Polypropyle	ene			
Manifold (6 Units ³						
Contr	rols	Built-in digital display						
Power S	Supply	120V 60Hz						
Max. P Consum		85W (Normal use), 0.7 Amps 132W (Antifreeze), 1.1 Amps 3.5W (Standby), 0.03 Amps ⁴						
Gas Con	nection	3/4" NPT						
Hot Water C	onnection							
Cold Water 0	Connection	3/4" NPT						
Condensate (Connection	1/2" NPT						
Vent Conr Diame		2" Band Connections (Adapter required to vent with 3" PVC from unit)						

All models are available in Natural Gas or Propane (LP). For Propane replace the N with P for LP model.

RUTGH Series Tankless Water Heaters



Water Heater Flow Rate Curves

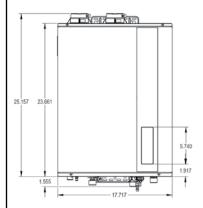


Water Flow (GPM)

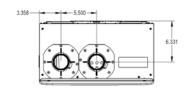
Temperature Rise (°F)									
Model Number	35°	45°	50°	60°	67°	70°	80°	90°	100°
RUTGH-95DVL-3	9.5	8.5	7.7	6.4	5.7	5.5	4.8	4.3	3.8
RUTGH-90DVL-3	9.0	7.7	6.9	5.8	5.2	4.9	4.3	3.8	3.5
RUTGH-84DVL-3	8.4	6.7	6.0	5.0	4.6	4.3	3.8	3.3	3.0
RUTGH-68DVL-3	6.6	5.1	4.6	4.6	3.4	3.3	2.9	2.6	2.3

Above estimates are for sizing purposes only.

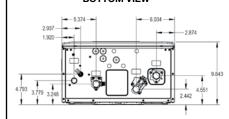
Dimensions



TOP VIEW



BOTTOM VIEW



Venting

SINGLE UNIT: MAX. EQUIVALENT VENT LENGTHS - STRAIGHT PIPE						
Number of 90 Elbows	Max Length 2" straight pipe	Max. length 3" straight pipe				
0	60 ft. (18.3 m)	150 ft. (45.7 m)				
1	54 ft. (16.5 m)	144 ft. (43.9 m)				
2	48 ft. (14.6 m)	138 ft. (42.7 m)				
3	42 ft. (12.8 m)	132 ft. (40.2 m)				
4	36 ft. (11.0 m)	126 ft. (38.4 m)				
5	30 ft. (9.1 m)	120 ft. (36.6 m)				
6	24 ft. (7.3 m)	114 ft. (34.7 m)				

Min. Vent Length Straight Pipe				
Number of 90° Elbows	Min. Length 2" 3" pipe			
1	1.0 ft (0.3 m)			

Equivalent Ft. of Elbows						
2" Pipe 3" Pipe						
90° Elbow	6 ft (1.83 m)	6 ft (1.83 m)				
45° Elbow	3 ft. (0.9 m)	3 ft. (0.9 m)				

Venting Materials Allowed: Schedule 40 PVC, CPVC, Polypropylene

Hanging bracket and bird screens are included with water heater.

Parts & Accessories

Condensate Neutralizer	Recirculation Pump	Pipe Cover	Horizontal Vent Termination	Concentric Vent Termination	AllClear® Water Treatment System	Isolation Valve Kit	Manifold Cables	Outdoor Conversion Kit
RTG20329AR (optional)	AP17920	AP22097	2" US: SP21069G 3" US: SP21069E	2" - SP20897 3" - SP20245	RTG20251	RTG20326	RCPN-AMP03- 0013111101-0003 (48")	RTGH-X

In keeping with its policy of continuous progress and product improvement, Ruud reserves the right to make changes without notice.